# Automated Prediction of Brain Stroke Disease Classification Using Machine Learning Algorithm Techniques

## Mahesh R, Nandini N S, Ravikumar G K

Dept. of CSE Adichunchanagiri University Professor &Head(R&D) Adichunchanagiri University BGS Institute of Technology Adichunchanagiri University BGS Institute of Technology Adichunchanagiri University BG Nagar, Karnataka, India-571448BG Nagar, Karnataka, India

Submitted: 01-06-2022 Revised: 10-06-2022 Accepted: 15-06-2022

.

#### ABSTRACT

The brain is the human body's primary upper organ. Strokes might leave you unable for a long time. Stroke is the top cause of death throughout the world. A stroke occurs when the brain's blood supply becomes exhausted and stops working. There are 2 main causes of stroke: an obstructed passage (ischemic stroke) or a leak or burst of vessels (hemorrhagic stroke).Predicting strokes produces a better quantity that is cost-effective for the time of onset. Strokes are mainly caused by people's decisions about their habits, especially in the current scenario by changing people who like high blood sugar, strokes, obesity, diabetes, and hypertension. This evaluation used various deep learning (DL) algorithms such as CNN, Densenet and VGG16. The model is exploited with great accuracy in each of the subsequent algorithms in this study work to forecast the event for the fresh provided inputs.

**Keywords:** Tensorflow, Opency, Image Processing, Model File.

#### I. INTRODUCTION

Predicting practical outcomes after stroke (SI) is highly valued by patients and appropriate for clinicians. This enables physicians to evaluate patients' economic needs, collaborate successfully with patients and their families, and make non-unusual post-stroke clinical decision and activity plans to aid rehabilitation. The goal among these works is to use the publicly accessible Global Stroke Trial (IST) training dataset to test three modern deep learning (DL) techniques for IS outcome prediction at 6 months. Another goal of this study is to see how well deep learning (DL) techniques work with machine learning (ML) in scientific prediction. The

results reveal that DL does not easily exceed ML after comparing a variety of ML techniques (Deep Forest, Random Forest, Svms, and so on) with the most contemporary DL frameworks (CNN, LSTM, VGG16). There is a need to develop and improve ML strategies and reports used to analyze data-driven clinical records.

#### II. PROBLEM STATEMENT

To develop a computer aided detection (CAD) tool for iterative Stroke detection, along with the adequate description of its forming strategies which incorporates function selection, extraction and class of neuropix to aid the clinicians for early and greater correct diagnosis.

## III. OBJECTIVES

The goal of this study is to develop a novel decision-making tool for predicting strokes. This study compares the accuracy, precision, and execution time of convolution neural networks, densenet, and VGG 16 for stroke prediction. The performance of the CNN classifier is superior thanDensent and VGG 16, according to the findings of the experiments.

## IV. METHODOLOGY

The limited capability of very few supervised ML techniques to predict IS outcomes is investigated in this research. Convolutional neural networks (CNN) and residual neural networks (Resnet) are used in deep learning frameworks (He et al., 2016). Developing logistic regression patterns is an ancient strategy for investigating stroke outcomes; nevertheless, ML strategies have been offered as a possibility, especially in large and multi-institutional statistics. The high-quality feature of ML is how it

Volume 4, Issue 6 June 2022, pp: 976-981 www.ijaem.net ISSN: 2395-5252

can improve forecast average performance by incorporating newly accessible facts. Nowadays, DL frameworks are customary and achieve success inside aspect the field of image processing. In this paper, classical DL strategies are in comparison to show off their respective performances.

The paintings proposed right here makes use of 3 category strategies to are expecting the presence of Stroke Stroke in humans. The classifiers used are CNN, VGG-16, densenet classifier. The Stroke information were collected and run on each classifier to predict the Stroke, and the classifier's overall performance was evaluated primarily based on accuracy, precision, and the F measure. Proposed Approach to Predictive Architecture.

#### V. PROPOSED SYSTEM

Many predictive strategies were extensively carried out in medical selection making consisting of predicting incidence of a sickness or diagnosis, comparing diagnosis or final results of sicknesses and helping clinicians to propose remedy of sicknesses. However, the traditional predictive fashions or strategies are nevertheless now no longer powerful sufficient in taking pictures the underlying understanding because it isn't capable of recreating the complexity of scientific problem domains on function illustration This research examines predictive analytical tactics for stroke illnesses using a deep learning model applied to a dataset of coronary heart disease. The atrial traumatic inflammation signs and symptoms in coronary heart sufferers are a main danger component of a stroke and the fraction of common variables that are expected to be affected by a stroke The findings of these research are more accurate than scientific scoring frameworks currently in use to warn coronary heart patients who may be at risk of stroke.

## Advantages

- There is an automation for Stroke Prediction.
- More Efficient.
- High Accuracy.
- Better Performance.

#### VI. RELATED WORK

Emon et al. [1] proposed an early prediction of stroke illnesses via way of means of the usage of exclusive system getting to know strategies Hypertension prevalence, BMI, cardiovascular disease, blood glucose status, smoking status, stroke history, and age are all factors. Logistics Analysis, Gradient Descent, Classification Tree, Support vector machine, Probability distribution Classifier, Fourier transform Analysis, Recursive Neural Classifier, Neighbour's Classifier, Gradient Boost Classifier, and XGBoost

Classifier were trained for stroke prediction using all these excessive functions attributes. After then, the lowest classifiers' effects are summed up via way of means of the usage of the weighted vote casting method to attain maximum accuracy. Furthermore, the proposed approach has a 97 percent accuracy, with the balanced vote casting classifier performing better than the bottom classifications. This version has a high level of stroke prediction accuracy. The weighted score curve's under-representation is also excessive. In comparison to others, the weighted classifier's false huge fee and false poor fee are the lowest. As a result, proportional vote casting is a type of suitable classifier for detecting the stroke that physicians and patients can use to prescribe and detect a capability stroke early.

Chiu et al. [2] evolved a multiclass set of rulesprimarily based totally prediction version on 3-month final results of acute ischemic stroke sufferers with reperfusion therapy. Improving stroke outcomes is an international issue, especially for people with mild to excessive baseline severity. Outcome prediction can also aid medical practice in ways give the right scientific remedy and set up an individualized rehabilitation program.

Fang et al. [3] supplied a cutting-edge system learning-based fully model for predicting stroke risk and prognosis random forest, gradient boosting machines, and deep neural communities were applied in their research, and the accuracy of prediction improved significantly. Should choose powerful functions essential to ischemic stroke subtyping, the researchers have been using Classification And regression trees Elimination to Cross-Validation (RFECV), which also included sequential SVC, Random-Forest-Classifier, Extra-Trees-Classifier, Svm based, and Multinomial-Nave-Bayes-Classifier as estimators, respectively.

Monteiro et al. [4] Proposed system for knowing strategies for the hassle of predicting useful end results of ischemic stroke victims, 3 months after hospitalization. We display that a natural system getting to know method achieves handiest a touch advanced AUC (0.808  $\pm$  0.085) than that of the great score  $(0.771 \pm 0.056)$  while the usage of the functions to be had at admission. However, we found that via way of means of gradually including functions to be had at in addition factors in time, we are able to appreciably boom the AUC to a cost of more than 0.90 We conclude that the findings support the use of rankings at the time of admission.however additionally factor to the significance of the usage of greater functions, which require greater superior strategies, while possible.

Volume 4, Issue 6 June 2022, pp: 976-981 www.ijaem.net ISSN: 2395-5252

Yu et al. [5] based entirely on the Institutes Of Health (NIH) Stroke Scale, created and manufactured a system for the semantics assessment of the rapid recognition of strokes and their recurrence in Koreans over 65 years old. We get semantic interpretation by analysing and extracting the conceptual guidelines of the execution mechanism, which can also be supplied through C4.5, using C4. 5 of the gathering of the forest of choices symbolized through the system of regulations for trying to analyze the device knowledge of the technique. The five criteria are utilized to create a classification and prediction version of the NIH injury scale functions, as well as to acquire additional NIH Stroke Index characteristic discount effects, by utilizing the analytics benefits of the NIH injury scale functions.

McNabb et al. [6] examined the problem of selecting the most significant attributes of a dataset using examples of finite instances. Authors proposed a few research algorithms to find the important features, then a precise and realistic study for each algorithm Finally, we apply the suggested method to deidentified patient data from Erlanger Southeastern Regional Stroke Centre in Chattanooga, Tennessee. The suggested technique performs well, according to the experimental data.

Cho et al. [7] confirmed a machine learning method to wait for the sanatorium discharge arrangement and we were capable of confirm the efficiency with which LIME presents factors for predicting effects Our findings matched those of a previous study (supported by domain experts) that identified the most important risk factors linked with facility discharge. Statistics from either the Tennessee Board of Health backed up the efficiency of the algorithm. We'll keep digging into this by looking into some other machine learning techniques and fine-tuning existing ones to improve performance.

Ray et al. [8]developed a strategy for predicting stroke disease that uses a cloud-based platform. The findings reveal that we achieved 96.80 accuracies using our technique for the top six features. We speed up both training/testing time of Statistical models by lowering the number of features to six.

**Mroczek et al.** [9] proposed an NGTS system needed to analyze the decision table and delivering critical information such as the reported cases, the statistic of scenario mentioned correctly, and the number of incidents described incorrectly (i.e. documents about the uniformity of semantics used for records description) while also allowing for the

supplementation of missing records. Contradictions and redundancy in object descriptions are also identified as a result of the in-depth research.

Tursynova et al. [10] described the possibilities of using CT and MRI diagnostics to detect blood supply disorders in the brain. Recent studies on endovascular intervention has time and again proven the significance of choosing sufferers primarily based totally on neuroimaging. The use of combined CT and MRI methods gives a high result in detecting stock. However, any diagnostic methods are not always suitable for a certain class of patients to diagnose for different levels of stroke. Choose the right method for the patient's risk group for diet for further treatment.

#### VII. DESIGN

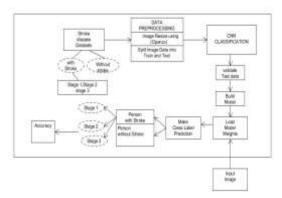


Fig.1:ProposedModelOverview

The architecture of deep learning can be represented by several concept levels that reveal the convolution layer in a problem domain. Deep learning models are used to create a multi-layer dataset. Each transition shows a level, which will become the input for the following level, and each tier derives from the node calculation and the significance of the interconnections between nodes.

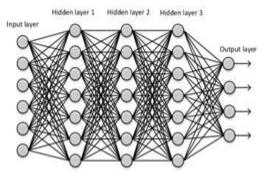


Fig.2: A deep neural network's structure

Volume 4, Issue 6 June 2022, pp: 976-981 www.ijaem.net ISSN: 2395-5252

Researchers [10] also enabled healthcare experts to gather the data designed to detect any disease and to present evidence of illnesses for further investigation in health care studies. Their research suggested using a deep mastering strategy to find a plausible issue based entirely on fitness seekers' queries. The main discussion of studies centered on a key component. The separation of distinguishing medical signals from raw features is the initial step. The insertion of raw function and associated identities in the first layers and hidden nodes is the next component. Increases with increased associates of each level were detected amongst trained up and pseudo-tagged data at the same time. The uncooked capabilities were used for summary signature mining in concealed layers. As a result, the increase and repetition among these two components create a complex architecture that connects to three secret layers.

Stroke has become a worldwide medical problem and is a cause for concern. It is a condition where Stroke become damaged and cannot filter toxic wastes in the body. Proposed system is an automation Stroke prediction and its stages using classification techniques CNN, Densenet and VGG16 Classifier to compare the performance of these above techniques based on their execution time

#### A. Collection datasets:

We are going to collect datasets for the prediction from the kaggle.com. The data sets consist of 4 Classes:

- Normal
- Phase 1
- Phase 2
- Phase 3

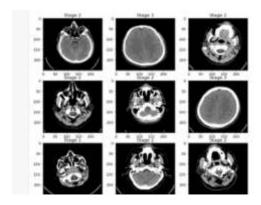


Fig.3: phases of data sets

#### **B.** Data Pre Processing:

 n data pre-processing we are going to perform some image pre-processing techniques on the selected data

- Image Resize
- And Splitting data into train and test

#### C. Data Modelling:

- The splatted train data are passed as input to the CNN algorithm, which helps in training.
- The trained Stroke data evaluated by passing test data to the algorithm
- Accuracy is calculated

#### D. Build Model:

 Once the data is trained and if it showing the accuracy rate as high, then we need to build model file.

#### E. Algorithms:

#### CNN:

## The layers of Convolutional Neural Networks are as follows:

- Fully Connected Layer
- Convolutional Layer
- ReLU Layer
- Pooling

**Phase 1: Fully Connected Layer**The network's last layer is fully connected, which means that neurons in previous levels are linked to neurons in subsequent layers.

This is similar to high-level thinking, in which all possible paths from the input to the outcome are explored

Then, extract the contracted image and place it in a single list, as we've been provided after putting it through layers of gaussianrelo and pooling, and then converting it to a single document or vector.

## Phase 2: Convolution Layer:

Convolutional neural networks observe a clear out to an enter to create a characteristic map that summarizes the presence of detected functions with inside the enter.

**Phase 3: ReLU Layer:** In this layer, we cast off each terrible price It removes the zeros from the filtered images and substitutes them with ones. It makes sure that values don't go all the way to zero.

If the enter exceeds a certain number, the Rectified Linear Unit(ReLU) rebuild turns on the node. When the records are less than zero, the result is zero; however, when the statistics are greater than a certain threshold, the output is greater. With the structured variable, it has a linear courting.

**Phase 4: Pooling Layer** complete after moving to the activation level. To do this, we apply the following four stages:

• Choose a window size (usually 2 or 3)




Volume 4, Issue 6 June 2022, pp: 976-981 www.ijaem.net ISSN: 2395-5252

- Choose a stride (usually 2)
- navigate your window through your filtered photographs.
- Take the most valuable item from each window

## VIII .RESULT AND DISCUSSION:





Deep learning is frequently utilised in disease prediction, particularly in the healthcare industry's mathematical and statistical analysis and analysis. Use statistics derived from information about the person's capacity and comparisons with past cases, observation, or inspection. Taking on the most dangerous dangers. As a result, the principles or modalities of decision-making cannot be retrieved from a proposal that necessitates the involvement of a few human specialists. However, the overstretch of clinical statistics, non-uniformity and complexity emerged as the most vital and difficult things in Terrifyingly disease prediction. over-precise algorithms are so essential to clinical diagnosis. However, the development of algorithms remains difficult to learn, regardless of their importance and therefore the desire for treatment. For example, reasonable overall performance correlates with distinctive advantageous circumstances, while welldesigned and developed elements are justified. As a result, the in-depth study aids in the discovery of previously unknown or unacknowledged data during the prediction phase, which is valuable for making clinical observations and providing useful advice and warnings to the stroke victim.

#### **CONCLUSION:**

Deep gaining knowledge is applied in infection prediction, especially in the evaluation of information within the fitness sector. It employs using information obtained from patients' scientific records and an assessment of last cases, observations, or inspections. Stroke has hard random factors. As a result, thoughts or decision-making approaches can not be retrieved at once from one offer that calls for the involvement of pretty much one human expert. However, the immoderate volume of scientific information, heterogeneity, and complexness have gone back to being the most important gainsays in criticism prediction. Therefore, algorithms with an immoderate diploma of precision are important for scientific diagnosis. However, the development of algorithms remains hard to understand notwithstanding their importance companion degreed necessity for healthcare. practical usual overall performance is going hand in hand with drastically favorable circumstances, for example at the same time as Inputs that have been well-thought-out and evolved are assured. As a result, deep gaining knowledge allows the revelation of more than one unknown or unsaid enjoy in the direction of the prediction procedure, this is useful for identifying in scientific follow and affords guidelines and warnings which can be useful to an affected person concerning hit or pass over stroke.

#### REFERENCES

- [1]. Emon, M. U., Keya, M. S., Meghla, T. I., Rahman, M. M., Mamun, M. S. A., & Kaiser, M. S. (2020). Performance Analysis of Machine Learning Approaches in Stroke Prediction. 2020 4th International Conference on Electronics, Communication and Aerospace Technology (ICECA). doi:10.1109/iceca49313.2020.92975
- [2]. Chiu, I.-M., Zeng, W.-H., & Lin, C.-H. R. (2020). Using multiclass machine learning model to improve outcome prediction of acute ischemic stroke patients after reperfusion therapy.2020 International Computer Symposium (ICS). doi:10.1109/ics51289.2020.00053
- [3]. Fang, G., Xu, P., & Liu, W. (2020). Automated Ischemic Stroke Subtyping Based on Machine Learning Approach. IEEE Access, 8, 118426–118432. doi:10.1109/access.2020.3004977
- [4]. Monteiro, M. A. B., Fonseca, A. C., Freitas, A. T., Pinho e Melo, T., Francisco, A. P., Ferro, J. M., & Oliveira, A. (2018). Using Machine Learning to Improve the Prediction of Functional Outcome in Ischemic Stroke Patients.IEEE/ACM Transactions on



Volume 4, Issue 6 June 2022, pp: 976-981 www.ijaem.net ISSN: 2395-5252

- Computational Biology and Bioinformatics, 1–1. doi:10.1109/tcbb.2018.2811471
- [5]. Yu, J., Kim, D., Park, H., Chon, S., Cho, K. H., Kim, S.-J., ... Hong, S. (2019). Semantic Analysis of NIH Stroke Scale using Machine Learning Techniques. 2019 International Conference on Platform Technology and Service
  - (PlatCon). doi:10.1109/platcon.2019.8668961
- [6]. McNabb, M., Yu Cao, Devlin, T., Baxter, B., & Thornton, A. (2012). Measuring MERCI: Exploring data mining techniques for examining the neurologic outcomes of stroke patients undergoing endo-vascular therapy at Erlanger Southeast Stroke Center. 2012 Annual International Conference of the IEEE Engineering in Medicine and Biology Society. doi:10.1109/embc.2012.6347017
- [7]. Cho, J., Alharin, A., Hu, Z., Fell, N., &Sartipi, M. (2019). Predicting Post-stroke Hospital Discharge Disposition Using Interpretable Machine Learning Approaches. 2019 IEEE International Conference on Big Data (Big Data). doi:10.1109/bigdata47090.2019.90
- [8]. Ray, S., Alshouiliy, K., Roy, A., AlGhamdi, A., &Agrawal, D. P. (2020). Chi-Squared Based Feature Selection for Stroke Prediction using AzureML. 2020 Intermountain Engineering, Technology and Computing (IETC). doi:10.1109/ietc47856.2020.924911
- [9]. Mroczek, T., Grzymala-Busse, J. W., &Hippe, Z. S. (2010). A new machine learning tool for mining brain stroke data.3rd International Conference on Human System Interaction. doi:10.1109/hsi.2010.5514561
- [10]. Tursynova, A., Omarov, B., Shuketayeva, K., &Smagul, M. (2021). Artificial Intelligence in Stroke Imaging.2021 11th International Conference on Cloud Computing, Data Science & Engineering (Confluence). doi:10.1109/confluence51648.20 21